Borrego Solar | Private Company Profile

Highlights Employees 400 As of 10-Jun-2020 Total Raised to Date Last Deal Details \$64.40M Later Stage VC 02-Aug-2012

\$108.70M As of 02-Aug-2012

General Information

Description

Developer of solar panel systems designed to accelerate the adoption of renewable energy. The company's systems offer grid-tied solar installations to keep up with the demand for residential clean energy demands, enabling the commercial, public sector and utility customers to receive energy storage systems across the U.S.and solve the world's energy problems. **Most Recent Financing Status** (as of 06-Nov-2020)

The company raised \$64.4 million of venture funding from U.S. Bancorp and National Consumer Cooperative Bank on August 2, 2012. Other undisclosed investor also participated in the round.

Entity Types	Private Company Acquirer	Year Founded Universe	1980 Venture Capital
Website	www.borregoenergy.com	Employees	400
Also Known As	Borrego	1	
Legal Name	Borrego Solar Systems, Inc.		
Business Status	Generating Revenue		
Ownership Status	Privately Held (backing)		
Financing Status	Venture Capital-Backed		

Industries, Verticals & Keywords

Primary Industry Alternative Energy Equipment Verticals Climate Tech CleanTech LOHAS & Wellness TMT Keywords solar installation solar panels systems energy systems solar installer solar power systems climate tech company solar energy services

Appears in PitchBook Analyst Market Map

2020 - Climate Technology 1,821 Companies | Ryan Vaswani

Contact Information

Primary Contact

Brendan Neagle Executive Vice President of Project Finance Phone: +1 (888) 898-6273

Primary Office

5005 Texas Street Suite 400 San Diego, CA 92108 United States Phone: +1 (888) 898-6273 Fax: +1 (888) 843-6778

Alternate Offices

Chicago	Latham
Chicago, IL 60602	30 Century Hill Drive
United States	Suite 301
Phone: +1 (888) 898-6273	Latham, NY 12110
	United States
	Phone: +1 (888) 898-6273
	Fax: +1 (888) 843-6778
Lowell	Oakland
Lowell 55 Technology Drive	Oakland 1814 Franklin Street
55 Technology Drive	1814 Franklin Street
55 Technology Drive Suite 102	1814 Franklin Street Suite 700
55 Technology Drive Suite 102 Lowell, MA 01851	1814 Franklin Street Suite 700 Oakland, CA 94612

Top 5 Similar Companies

#	Name	Competitor	Financing Status	HQ Location	Primary Industry	Year Founded	Last Financing Date/Type	Last Financing Amount
1	Ja Solar Holdings Company	✓	Corporate Backed or Acquired	Shanghai, China	Alternative Energy Equipment	2005	2018/M&A	\$362.10M
2	SunEdison	✓	Formerly PE-Backed	Maryland Heights, MO	Alternative Energy Equipment	1959	2016/Debt	\$300.00M
3	BlueWave Solar	~	Corporate Backed or Acquired	Boston, MA	Alternative Energy Equipment	2017		

4	CoroSolar	✓	Private Equity- Backed	Mill Valley, CA	Alternative Energy Equipment	2004	2017/Debt
5	Stellar Energy GP	~	Corporate Backed or Acquired	Rohnert Park, CA	Alternative Energy Equipment	2004	2015/M&A

Comparisons

Image: SolarImage: Solar </th <th></th> <th></th> <th></th> <th></th> <th></th>					
systems designed to accelerate the adoption of renewable energy.power products designed to convert sunlight into electricity.energy plants.solar projects intended to help customers to save money on their electric bill and improving the planet.Primary IndustryAlternative Energy EquipmentAlternative Energy EquipmentAlternat		🐣 Borrego Solar		SunEdison	BlueWave Solar
EquipmentEquipmentEquipmentEquipmentEquipmentEquipmentEquipmentHQ LocationSan Diego, CAShanghai, ChinaMaryland Heights, MOBoston, MAEmployees400 202022000 20202000 2016-Total Raised\$108.70M\$321.00M\$300.00M-Post Valuation-\$362.10M ^E 16-Jul-2018\$96.66M ^E 09-May-2012-Last Financing Details\$64.40M 2012/Later Stage\$362.10M \$300.00M 2016/Debt	Description	systems designed to accelerate the adoption of	power products designed to convert sunlight into		solar projects intended to help customers to save money on their electric bill
Employees 400 2020 22000 2020 2000 2016 - Total Raised \$108.70M \$321.00M \$300.00M Post Valuation - \$362.10M ^E 16-Jul-2018 \$96.66M ^E 09-May-2012 - Last Financing Details \$64.40M 2012/Later Stage \$362.10M \$300.00M 2016/Debt - -	Primary Industry				
Total Raised \$108.70M \$321.00M \$300.00M Post Valuation - \$362.10M ^E 16-Jul-2018 \$96.66M ^E 09-May-2012 - Last Financing Details \$64.40M 2012/Later Stage \$362.10M \$300.00M 2016/Debt - -	HQ Location	San Diego, CA	Shanghai, China	Maryland Heights, MO	Boston, MA
Post Valuation - \$362.10M E 16-Jul-2018 \$96.66M E 09-May-2012 - Last Financing Details \$64.40M 2012/Later Stage \$362.10M \$300.00M 2016/Debt - -	Employees	400 2020	22000 2020	2000 2016	-
Last Financing Details \$64.40M 2012/Later Stage \$362.10M \$300.00M 2016/Debt - -	Total Raised	\$108.70M	\$321.00M	\$300.00M	
	Post Valuation	-	\$362.10M ^E 16-Jul-2018	\$96.66M ^E 09-May-2012	-
	Last Financing Details				-

E Estimated

Current Team (18)

Name	Title	Board Seats	Office	Phone	Email
Mike Hall	Chief Executive Officer and Board Member	2	Oakland, CA	+1 (888) 898-6273	mhall@borregosolar.com
Aaron Hall	President and Board Member	1	Oakland, CA	+1 (888) 898-6273	ahall@borregosolar.com
Andrew Hall JD	Chief Financial Officer & General Counsel		Oakland, CA	+1 (888) 898-6273	andrewhall@borregosolar.com
Mark Swanson	Chief Operating Officer		San Diego, CA	+1 (888) 898-6273	mswanson@borregosolar.com
Dan Berwick	General Manager of Energy Storage Division		Oakland, CA	+1 (888) 898-6273	dberwick@borregosolar.com

Malini Balakrishnan	Chief Information Officer	San Diego, CA	+1 (888) 898-6273	mbalakrishnan@borregosolar.com
Emily Tam	Director, Applications Development	Oakland, CA	+1 (888) 898-6273	etam@borregosolar.com
Bryan Morrison	Director, Engineering	Oakland, CA	+1 (888) 898-6273	bmorrison@borregosolar.com
Bradley Hibberd	Director of Solar Technology	Oakland, CA	+1 (888) 898-6273	bhibberd@borregosolar.com
Bob Jalalpour	Senior Project Developer	Oakland, CA	+1 (888) 898-6273	
Andrew Reed	Executive Vice President of Project Development	Oakland, CA	+1 (888) 898-6273	areed@borregosolar.com
Brendan Neagle	Executive Vice President of Project Finance	Oakland, CA	+1 (888) 898-6273	
Chris Anderson	Co-Founder & Senior Vice President	Oakland, CA	+1 (888) 898-6273	canderson@borregosolar.com
Tom Skraby	Senior Vice President of Finance	San Diego, CA	+1 (888) 898-6273	tskraby@borregosolar.com
Joseph Busch	Vice President, East Coast Operations	Oakland, CA	+1 (888) 898-6273	jbusch@borregosolar.com
Ryan Burrowbridge	Vice President of Engineering	Oakland, CA	+1 (888) 898-6273	rburrowbridge@borregosolar.com
Phillip Stephenson	Vice President of Operations and Maintenance	San Diego, CA	+1 (888) 898-6273	pstephenson@borregosolar.com
Kyle Kearney	Vice President, Project Development- Western US	Latham, NY	+1 (888) 898-6273	kkearney@borregosolar.com

Current Board Members (2)

Name	Title	Representing	Role	Since	Phone	Email
Aaron Hall	President and Board Member	Borrego Solar	President and Board Member	Jan 2001	+1 (888) 898-6273	ahall@borregosolar.com

Mike Hall	Chief Executive Officer and Board Member	Borrego Solar	Chief Executive Officer and Board	Jan 2002	+1 (888) 898-6273	mhall@borregosolar.com
			Member			

Deal History (4)

#	Deal Type	Date	Amount	Raised to Date	Status	Stage
4.	Later Stage VC	02-Aug-2012	\$64.40M	\$108.70M	Completed	Generating Revenue
3.	Later Stage VC	03-Aug-2009	\$30.00M	\$44.30M	Completed	Generating Revenue
2.	Later Stage VC (Series A)	17-Apr-2009	\$14.00M	\$14.30M	Completed	Generating Revenue
1.	Angel (individual)	19-Mar-2008	\$0.30M	\$0.30M	Completed	Generating Revenue

† Indicates an Add-On E Estimated

Deal #4: Later Stage VC, \$64.4M, Completed; 02-Aug-2012

VC Round	3 Round	Financing Status	Venture Capital-	Total Invested	\$64.40M
Deal Types	Later Stage VC		Backed	Capital	
Deal Amount	\$64.40M	Financing Source	Venture Capital	CEO/Lead Mgt	Mike Hall
Deal Status	Completed	Raised to Date	\$108.70M **	Site	San Diego, CA
Deal Date	02-Aug-2012	Total Invested Equity	\$64.40M	Business Status	Generating Revenue

Deal Synopsis

The company raised \$64.4 million of venture funding from U.S. Bancorp and National Consumer Cooperative Bank on August 2, 2012. Other undisclosed investor also participated in the round.

t Not necessarily a summation of individual debt figures ** Does not include grant funding

E Estimated

Investors (2)				
Investor Name	Status	Lead/Sole	Comments	
1. National Cooperative Bank	New Investor	No	Form of Payment:	Cash
2. U.S. Bancorp	New Investor	No	Form of Payment:	Cash
			Fund 1:	SolarCity Renewable Energy Tax Equity Fund

Financials - TTM Dec 2012 All Financials in Thousands, USD					
Deal Multiples		Income Statement		Ratios	
Deal Size / Revenue	0.58	Total Revenue	110,500	Revenue % Growth	-0.01%
Data Origination					
Original	Yes				
Calculated	Yes				

Deal #3: Later Stage VC, \$30M, Completed; 03-Aug-2009

VC Round Deal Types	2 Round Later Stage VC	Financing Status	Venture Capital- Backed	Total Invested Capital	\$30.00M
Deal Amount	\$30.00M	Financing Source	Venture Capital	CEO/Lead Mgt	Bill Bush
Deal Status	Completed	Raised to Date	\$44.30M **	Site	Oakland, CA
Deal Date	03-Aug-2009	Total Invested Equity	\$30.00M	Business Status	Generating Revenue

Deal Synopsis

The company raised \$30 million of venture funding from Walsin Lihwa on August 3, 2009.

‡ Not necessarily a summation of individual debt figures ** Does not include grant funding E Estimated

Investors (1)							
Investor Name	Sta	atus	Lead/Sole	Comments			
1. Walsin Lihwa	Nev	w Investor	Yes	Amount: Form of Payme	ent:	\$30.00M Cash	
E Estimated							
Financials							
Financials - TTM Dec 2009 All Financials in Thousands, USD Deal Multiples		Income State	ement		Ratios		
Deal Size / Revenue	0.51	Total Reven	ue	58,900	Revenue	% Growth	94.39%
Data Origination							
Original	Yes						
Calculated	Yes						

Deal #2: Later Stage VC (Series A), \$14M, Completed; 17-Apr-2009

VC Round Deal Types	1 Round Later Stage VC, Series A	Financing Status	Venture Capital- Backed	Total Invested Capital	\$14.00M
Deal Amount Deal Status	\$14.00M Completed	Financing Source Raised to Date	Venture Capital \$14.30M **	CEO/Lead Mgt Site	Mike Hall Oakland, CA
Deal Date	17-Apr-2009	Total Invested Equity	\$14.00M	Business Status	Generating Revenue

Deal Synopsis

The company raised \$14 million of Series A venture funding from undisclosed investors on April 17, 2009.

‡ Not necessarily a summation of individual debt figures ** Does not include grant funding

E Estimated

Financials

Financials - TTM Dec 2008 All Financials in Thousands, LISD

Deal Multiples		Income Statement		Ratios	
Deal Size / Revenue	0.46	Total Revenue	30,300	Revenue % Growth	158.97%
Data Origination					
Original	Yes				
Calculated	Yes				

Deal #1: Angel (individual), \$0.3M, Completed; 19-Mar-2008

VC Round Deal Types	Angel Angel (individual)	Financing Status	Venture Capital- Backed	Total Invested Capital	\$0.30M
Deal Amount	\$0.30M	Financing Source	Individual	CEO/Lead Mgt	Mike Hall
Deal Status	Completed	Raised to Date	\$0.30M **	Site	Oakland, CA
Deal Date	19-Mar-2008	Total Invested Equity	\$0.30M	Business Status	Generating Revenue

Deal Synopsis

The company raised \$300,000 angel funding from undisclosed investors on March 19, 2008.

‡ Not necessarily a summation of individual debt figures ** Does not include grant funding

E Estimated

Financials

Financials - TTM Dec 2007 All Financials in Thousands, USI	D				
Deal Multiples		Income Statement		Ratios	
Deal Size / Revenue	0.03	Total Revenue	11,700	Revenue % Growth	69.64%
Data Origination					
Original	Yes				
Calculated	Yes				

Active Investors (3)

Name	Investor Type	Holding	Investor Since	Board	Related Deals
National Cooperative Bank	Corporation	Minority	Aug 2012		#4. Later Stage VC: New Investor, Aug 2012, \$64.40M
U.S. Bancorp	Corporation	Minority	Aug 2012		#4. Later Stage VC: New Investor, Aug 2012, \$64.40M
Walsin Lihwa	Corporation	Minority	Aug 2009		#3. Later Stage VC: New Investor, Aug 2009, \$30.00M

Investments | Buy Side (1)

Company Name	Deal Date	Deal Type	Deal Size	Co-Investors	Company Stage	Industry	Lead Partner
Silverado Power (8 megawatts of Solar Projects)	01-Jun-2013	Corporate Asset Purchase				Other Energy	
† Indicates an E Estimated							

x Investor Exited Deal

Financials

Key Metrics (TTM)	12 Months Ending	12 Months Ending	12 Months Ending	12 Months Ending
Amounts in thousands, USD (except	Dec 2012	Dec 2011	Dec 2010	Dec 2009
Ratios, Multiples & per share items)	Start: 31-Dec-2011	Start: 31-Dec-2010	Start: 31-Dec-2009	Start: 31-Dec-2008
ratios, multiples a per share items)	End: 31-Dec-2012	End: 31-Dec-2011	End: 31-Dec-2010	End: 31-Dec-2009
Income Statement				
Total Revenue	110,500	110,506	26,200	58,900
Ratios				
Revenue % Growth	-0.01%	321.78%	-55.52%	94.39%
Data Origination				
Preliminary	No	No	No	No
Original	Yes	Yes	Yes	Yes
Restated	No	No	No	No
Calculated	Yes	Yes	Yes	Yes

Signals Summary

This company has a weekly growth rate of -0.50%, placing it in the 6th percentile of all growth rates tracked within PitchBook. Its underlying data points generate a size multiple that is 21.5x times larger than the median of all size multiples tracked within PitchBook, placing it in the 96th percentile of all size multiples tracked within PitchBook.



Median Size Multiple Summary (x Median)

Similar Web Unique Visitors

Majestic Referring Domains

2,227

594

Size Multiple

21.5x

Web

21.5x

21.5x

Size Multiple 96th percentile

Growth Rate Summary (Weekly)

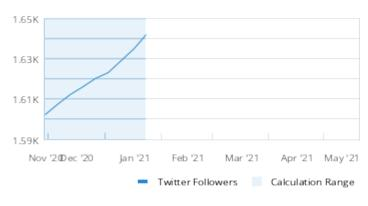
Similar Web Unique Visitors 2,227 Web -0.50% Growth Rate 6th percentile 594

Signals History



Social Media Signals

Twitter Followers 1,642



Metric	Borrego Solar	All Companies Average
Twitter Followers	1,642	12,585
Growth Rate	-	0.23%
Growth Rate Percentile	-	42nd
Size Multiple	-	39.2x
Size Multiple Percentile	-	50th

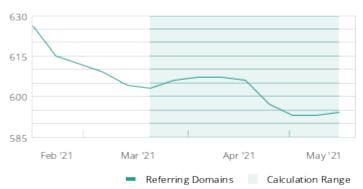
Web Signals

SimilarWeb Unique Visitors 2,227



Metric	Borrego Solar	All Companies Average
SimilarWeb Unique Visitors	2,227	20,918
Growth Rate	-0.82%	0.35%
Growth Rate Percentile	16th	37th
Size Multiple Size Multiple Percentile	3.35x 73rd	42.4x 50th

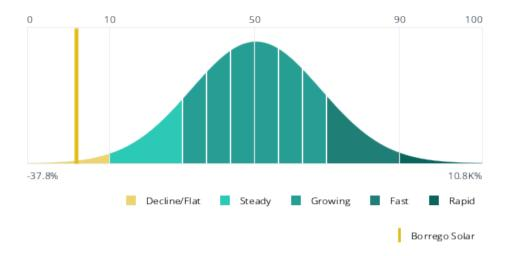
Majestic Referring Domains 594



Metric	Borrego Solar	All Companies Average
Majestic Referring Domains	594	168
Growth Rate	-0.19%	-0.01%
Growth Rate Percentile	7th	15th
Size Multiple	39.7x	11.1x
Size Multiple Percentile	97th	49th

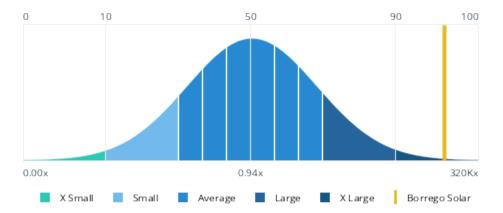
Ranking And Distribution

Weekly Growth -0.50%, 6th %ile



Percentile	Min Rate	Max Rate	Avg. Rate
0-10	-37.8%	-0.04%	-1.05%
10-20	-0.03%	0.00%	0.00%
20-30	-	-	-
30-40	-	-	-
40-50	-	-	-
50-60	-	-	-
60-70	-	-	-
70-80	-	-	-
80-90	0.01%	0.09%	0.04%
90-100	0.10%	10.8K%	1.56%

Size Multiple 21.5x, 96th %ile



Percentile	Min Size	Max Size	Avg. Size
0-10	0.00x	0.13x	0.09x
10-20	0.14x	0.27x	0.23x
20-30	0.28x	0.40x	0.36x
30-40	0.41x	0.61x	0.52x
40-50	0.62x	0.93x	0.78x
50-60	0.94x	1.40x	1.17x
60-70	1.41x	2.25x	1.79x
70-80	2.26x	3.90x	2.96x
80-90	3.91x	8.81x	5.80x
90-100	8.82x	320Kx	114x

Employee Signals					
Company	Employee Count	Growth Rate	Growth Percentile	Size Multiple	Size Percentile
Borrego Solar	400	-	-	-	-
All Companies Average	2,155	0.28%	47th	50.6x	50th

Company signals data was calculated against 1861096 companies within all companies.

Company Signals Population: Company Signals data is tracked for active companies (i.e. have not gone out of business) that haven't been exited from VC, PE, or Incubator/Accelerator. Social media presence is tracked only for companies that have a Twitter account; web presence is tracked only for companies whose websites are tracked by SimilarWeb and Majestic.

News

What made Wake Forest's Duncan a Hall of Famer? Hornets' Borrego had up-close view

Tim Duncan to be inducted into Basketball Hall of Fame this weekend after 19-season Spurs career.

Yahoo Sports | 13-May-2021 Tagged entities: Borrego Solar

"Borrego" Gándara will promote the typical products of Sonora

The Alliance Candidate "It goes through Sonora", Ernesto "El Borrego" Gándara will promote the typical products of Sonora, such as the Bacanora. In a meeting ... Read more

Archyde | 02-May-2021 Tagged entities: <u>Borrego Solar</u>

Borrego goes for support for young students

Cajeme.— Ernesto El Borrego Gándara made a commitment with the youth of the entity to establish the World Scholarships program, so that they can study in foreign universities and have better development opportunities both at the state level, as we...

Ruetir | 24-Apr-2021 Tagged entities: Borrego Solar

Energy transition jobs: Empower Energies, Borrego, CPower Energy Management, and more

Energy transition jobs: Empower Energies, Borrego, CPower Energy Management, and more

PV Magazine USA | 24-Mar-2021 Tagged entities: <u>Borrego Solar</u>, <u>CPower</u>, <u>Empower Energies</u>

Sonora. "Borrego" Gándara promises cabinet without a history of violence against women

Navojoa.- Anyone who aspires to public office must not have a history of violence against women, it will be law in the government he heads, he said. Ernesto "El Borrego" Gándara, during his campaign start in a meeting with women from N...

Ruetir | 05-Mar-2021 Tagged entities: Borrego Solar

Borrego secures contract to develop 100MW solar project in US

Borrego secures contract to develop 100MW solar project in US

NS Energy | 05-Feb-2021

Tagged entities: Borrego Solar

US developer Borrego awarded biggest solar project to date from NYSERDA

US renewables developer Borrego has been awarded a contract to develop a 110MWac utility-scale solar project in New York state.

Pv Tech | 04-Feb-2021 Tagged entities: <u>Borrego Solar</u>, <u>NextEra Energy</u>, <u>NYSERDA</u>

NYSERDA Selects Borrego to Develop Utility-Scale Solar Project

Borrego, a developer, EPC and O&M provider for large-scale renewable energy projects throughout the U.S., has been selected to develop a 110 MW AC utility-scale solar project as part of the solicitation for large-scale renewables by the New Yo...

Solar Industry | 04-Feb-2021 Tagged entities: Borrego Solar, NYSERDA

Sunrise brief: Borrego to develop 110 MW solar project, its largest to date

Sunrise brief: Borrego to develop 110 MW solar project, its largest to date

PV Magazine USA | 04-Feb-2021 Tagged entities: **Borrego Solar**

Borrego Sets Signts on Utility-Scale Solar, Rebrands Corporation

Borrego, a developer, EPC and O&M provider for large-scale renewable energy projects throughout the U.S., has unveiled its new brand identity, a reorganized corporate structure and a strategy focused on utility-scale solar and storage opportun...

Solar Industry | 26-Jan-2021 Tagged entities: Borrego Solar

Borrego pivots to utility-scale strategic focus, unveils new brand identity

/PRNewswire/ -- Borrego, a leading developer, EPC and O&M provider for large-scale renewable energy projects throughout the United States, today unveiled its...

PR NewsWire | 25-Jan-2021 Tagged entities: Borrego Solar

CCSA Analysis Shows Massachusetts Solar Regs Would Cancel Nearly 80 Clean Energy Projects

/PRNewswire/ -- Today, the Coalition for Community Solar Access (CCSA) released a comprehensive analysis revealing how new clean energy regulations would have...

PR NewsWire | 08-Jun-2020 Tagged entities: Borrego Solar

Nautilus Solar Energy Acquires 17.2 MW Community Solar Portfolio From Borrego Solar

SUMMIT, N.J., Nov. 7, 2019 /PRNewswire/ -- Nautilus Solar Energy, LLC ("Nautilus"), a leading national owner/operator of community solar projects, announced...

PR NewsWire | 07-Nov-2019 Tagged entities: <u>Borrego Solar</u>, <u>Borrego Solar Systems (17.2 MW Community Solar Portfolio)</u>, <u>Nautilus Solar Energy</u>, <u>Power</u> <u>Corporation of Canada</u>, <u>Summit Materials</u>

Borrego Solar Systems Hits Milestone of 500 Megawatts of Solar Capacity Constructed

The company also reports it has maintained its position as the largest U.S. private commercial solar EPC based on Wood Mackenzie Research Q4 2018 Leaderboard data

AltEnergyMag | 08-Jan-2019 Tagged entities: **Borrego Solar**

Borrego Solar secures \$14m in venture financing to fuel next stage of growth.

Copyright © 2021 PitchBook Data, Inc. All rights reserved. Provided under contract for the exclusive use of subscriber Sophie Westover, UC Berkeley Library (students).